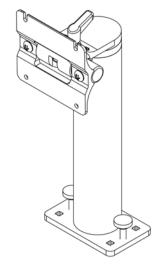


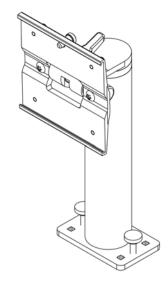
Installation Guide Horizontal Channel / Countertop Mount

Refer to qualified personnel for installation





5" Plunger Plate



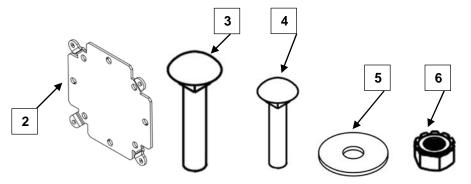
Parts Reference

The following parts and hardware are included in this installation kit:

Item #	Description	Qty.
1	Mount	1
2	VESA Mounting Adapter (Included in HZ-0005-01/02)	1
3	1/4 -20 x 1-3/4" Carriage Bolt	4
4	1/4-20 x 3/4" Carriage Bolt	4
5	1-1/4" Fender Washer	4
6	1/4-20 Kep Nut	4

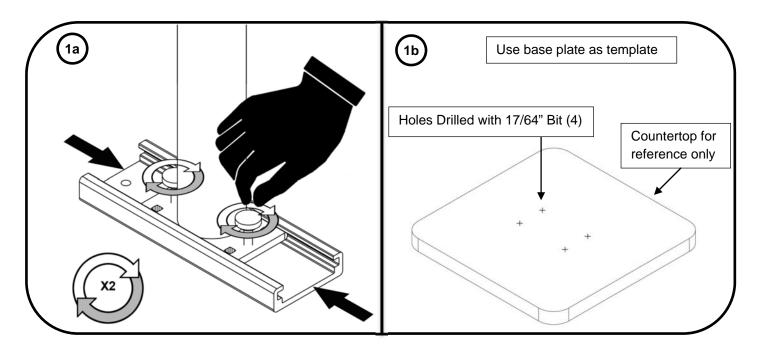
Tools Required:

- 5/32" Hex Key (provided)
- Drill with 17/64" drill bit (not provided)
- 7/16" Wrench (not provided)
- Philips Screwdriver (not provided)



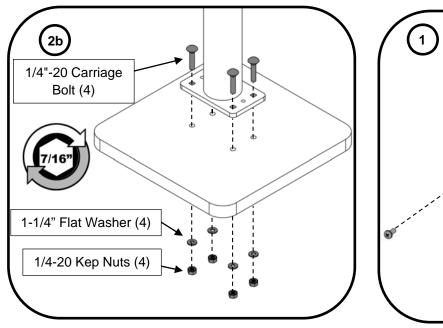


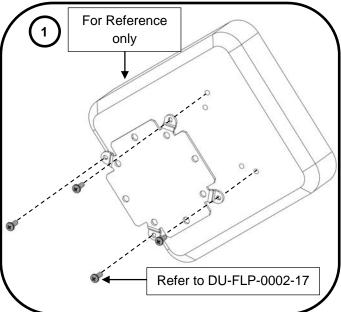
WARNING: It shall be the responsibility of the installer to determine whether the countertop surface will support the weight of the Mount and any mounted instruments or accessories.



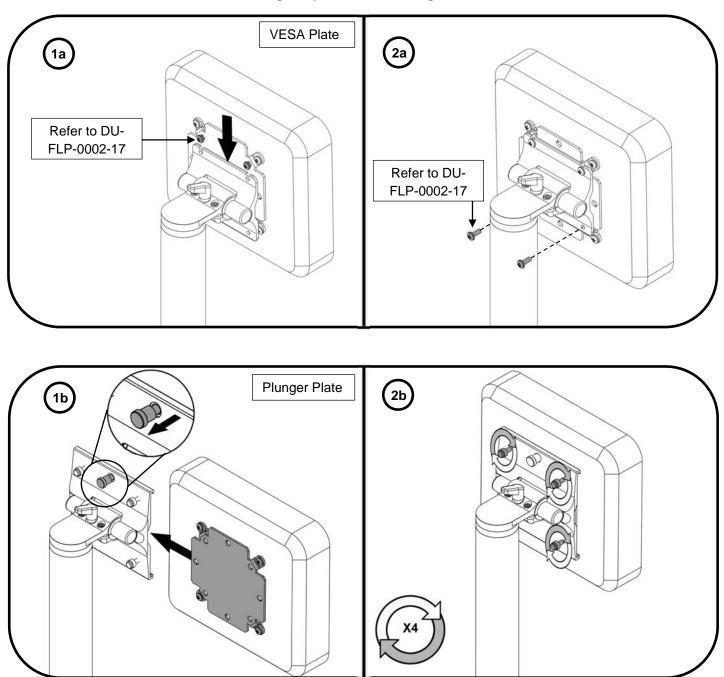
Installing Adapter to Device

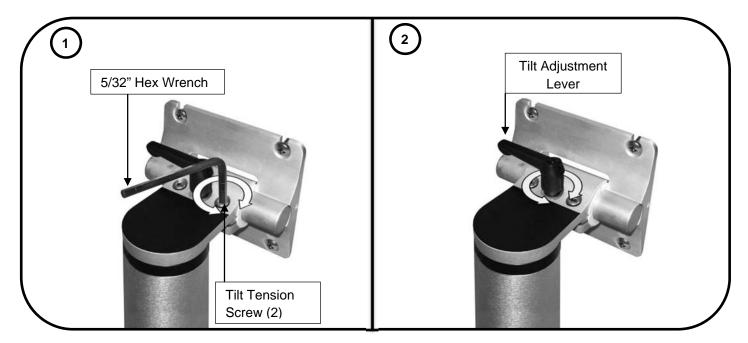
Note: Adapter included with HZ-0005-01 and HZ-0005-02





Mounting Adapter to VESA/Plunger Plate





Routine Maintenance

Periodically inspect all fasteners associated with the mounting assembly. Tighten or Adjust as necessary for optimal operation and safety.

Cleaning the Mounting Assembly

The mounting assembly may be cleaned with most mild, non-abrasive solutions commonly used in the hospital environment (e.g. diluted bleach, ammonia, or alcohol solutions).

The surface finish will be permanently damaged by strong chemicals and solvents such as acetone or trichloroethylene.

Steel wool or other abrasive material should never be used.

Damage caused by the use of unapproved substances or processes will not be warranted. We recommend testing of any cleaning solution on a small area of the mounting assembly that is not visible to verify compatibility.

Never submerge or allow liquids to enter the mounting assembly. Wipe any cleaning agents off the mounting assembly immediately using a water-dampened cloth. Dry the assembly thoroughly after cleaning.

CAUTION: GCX makes no claims regarding the efficacy of the listed chemicals or processes as a means for controlling infection. Consult your hospital's infection control officer or epidemiologist. To clean or sterilize mounted devices or accessory equipment, refer to the specific instructions delivered with those products.