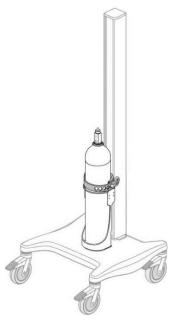
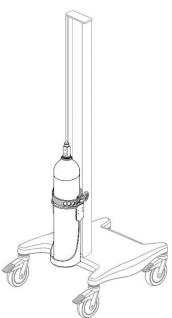


#### Installation Guide

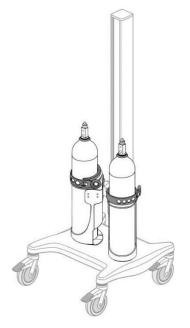
E-Cylinder Channel Mounts & VHRC/RC Rear Accessory Track Mounts (Cylinder Diameter: 3.5"- 4.5" / 89 - 114.3mm) (Maximum Cylinder Weight – 20 lbs / 9.1kg Full)



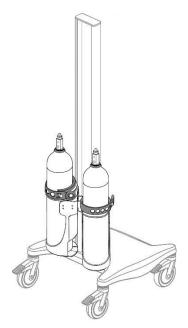
E-Cylinder Channel Mount WM-0009-88



E-Cylinder VHRC/RC Rear Accessory Track Mount RST-0008-88



Dual E-Cylinder Channel Mount WM-0009-89



Dual E-Cylinder VHRC/RC Rear Accessory Track Mount RST-0008-89



Safety Cable must be correctly secured when E-Cylinder is installed. Refer to page 6 for correct installation.

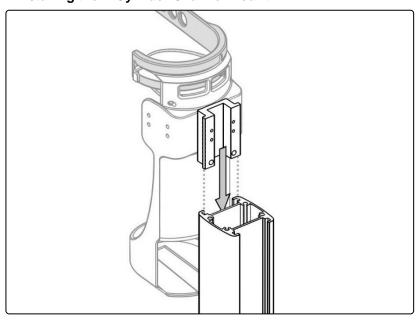
# Parts Reference- E-Cylinder Channel Mount

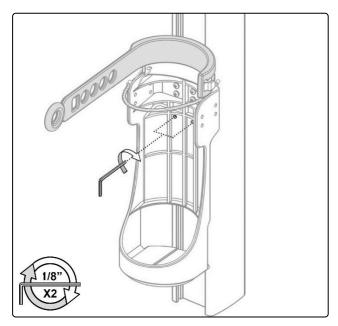
Item #	Description	Qty
1	E-Cylinder Channel Mount	1
2	1/8" Hex Wrench	1

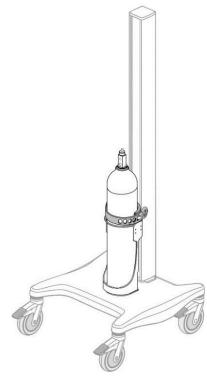




# Installing the E-Cylinder Channel Mount

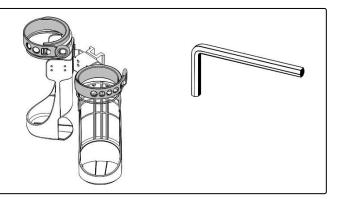




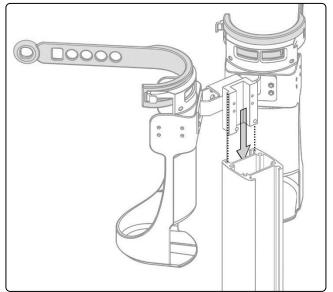


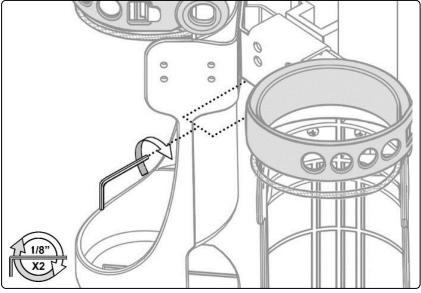
### Parts Reference- Dual E-Cylinder Channel Mount

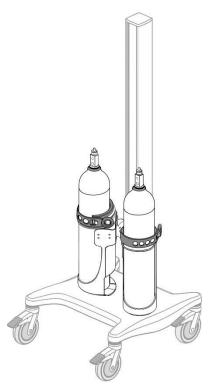
Item #	Description	Qty
1	Dual E-Cylinder Channel Mount	1
2	1/8" Hex Wrench	1



# **Installing the Dual E-Cylinder Channel Mount**

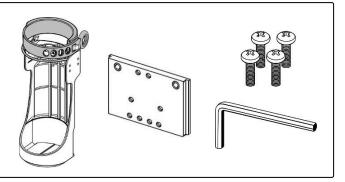




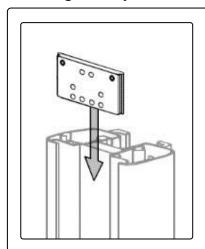


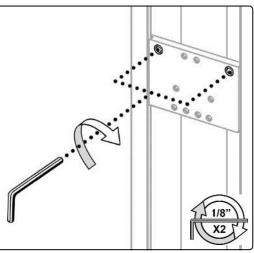
### Parts Reference- E-Cylinder Rear Accessory Track Mount

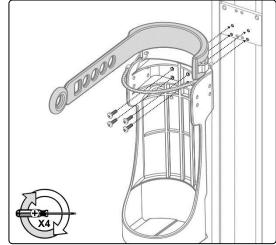
Item #	Description	Qty
1	E-Cylinder Mount	1
2	Rear Accessory Track Mounting Plate	1
3	10-32 x 1/2" Pan Head Machine Screw (PHMS)	4
4	1/8" Hex Wrench	1

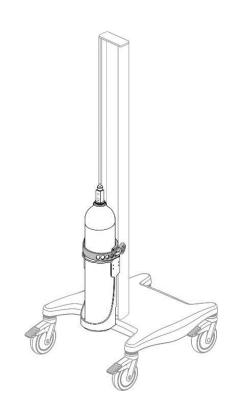


# Installing the E-Cylinder Rear Accessory Track Mount



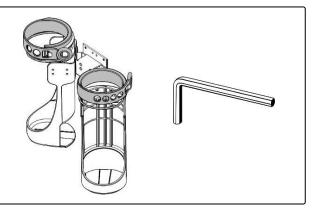




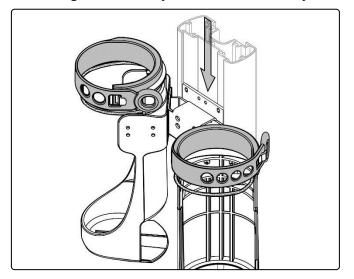


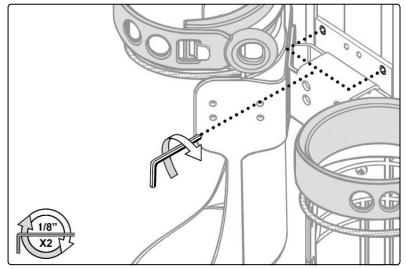
### Parts Reference- Dual E-Cylinder Rear Accessory Track Mount

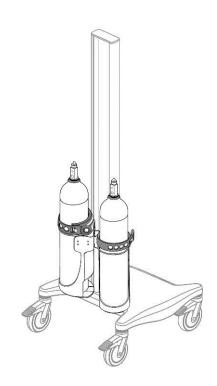
Item #	Description	Qty
1	Dual E-Cylinder Rear Accessory Track Mount	1
2	1/8" Hex Wrench	1



## Installing the Dual E-Cylinder Rear Accessory Track Mount



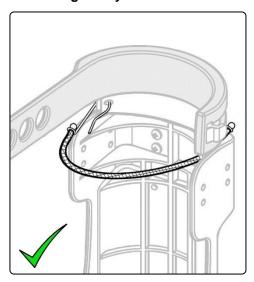


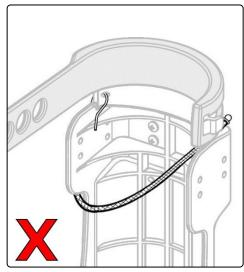




# Safety Cable must be correctly secured when E-Cylinder is installed.

### **Securing Safety Cable**







# Installing E-Cylinder

