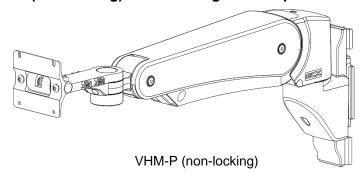
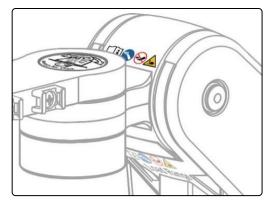


## VHM-P (non-locking) Variable Height Arm Operation Guide



## Safety Label Locations (VHM-P Series Arms)





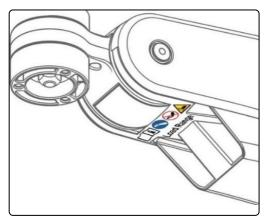
Refer to Installation Guide for additional information.



Remove the Device only when the Arm is at the highest position.



Do not remove device when arm is in a lowered position.





Potential pinch point that may cause personal injury.



Maximum weight for mounting plate with tilt function.

Counter Balance Load Range: 25 - 45 lbs / 11.3 - 20.4 kg or 15 - 30 lbs / 6.8 - 13.6 kg



