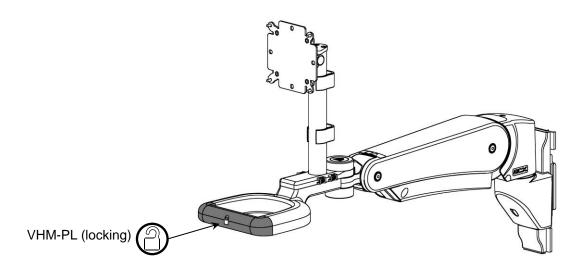
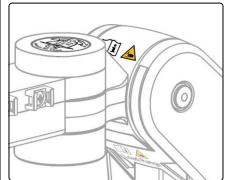
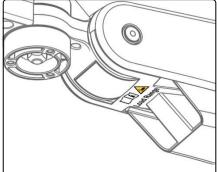


VHM-PL (Locking) Variable Height Arm with 9" Riser and VESA Mounting Plate Operation Guide



Safety Label Locations (VHM-PL Series Arms)







Refer to Installation Guide for additional information.



Potential pinch point that may cause personal injury.



Maximum weight for mounting plate with tilt function.

Counter Balance Load Range: 20 - 45 lbs / 9.1 - 20.4 kg or 11 - 30 lbs / 5.0 - 13.6 kg

